### SURGE PROTECTION





# Overvoltages POSSIBLE CAUSES





#### **Surge Protection Solutions**

#### Why not fuses?

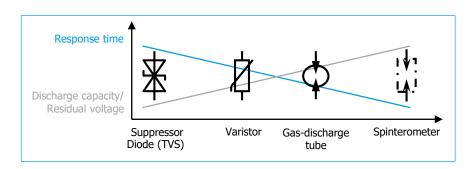
- 1) Fuses are not fast enough: Response time in milliseconds (ms)
  - Discharge occurs in microseconds (µs 1000 time faster)
- 2) Application stops after the event. Replacement needed
  - Normally closed circuit
  - SPDs are normally open



#### **Other protection types**

A combination of different protection typologies grants:

- Better response time
- Higher discharge capacity
- Automatic reset





### Overvoltages

#### PROTECTION SYSTEMS

The LPS (Lightning Protection System) consisting of ground connections and shielding used to protect the buildings, does not protect electronic devices.

A Surge Protection Device (SPD) has to be installed.

#### An SPD protects against:

- Overvoltages caused by lightnings, direct or indirect through connection cables
- Overvoltages caused by magnetic coupling with other apparatus

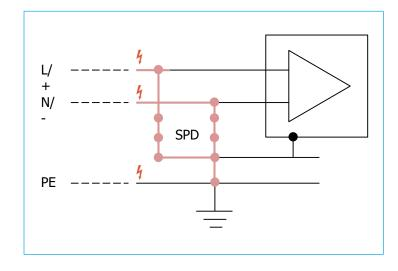


#### **Intrinsically Safe Surge Arrester**

#### **HOW DOES IT OPERATE**

It works as a switch that turns off the surge voltage for a brief time. By doing so, a sort of short circuit occurs surge currents can flow to ground or to the supply network.

This short circuit only lasts for the duration of the surge voltage event, typically a few microseconds. The equipment to be protected is thereby safeguarded and continues to work unaffected.





#### Isolators and/or SPD?

#### **SPD**

Suppresses a surge and dissipates it before it reaches and destroys critical components.



#### **Isolators**

Isolators stop transients even if a very powerful transient can still damage the isolator. It blocks the DC component of the surge.



The use of SPD depends on application, such as distance from the sensor, location etc.

For total protection both isolator and SPD must be used.



Intrinsically safe
Surge Protection
Devices

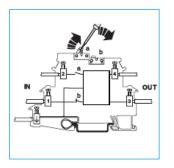
D9000 Series



### **Intrinsically Safe Surge Arrester**

#### D9024, DIN-RAIL MOUNTING





- Easy maintenance: Integrated knife disconnection technology for each channel
- Quick wiring: Grounding path via contact to DIN rail
- Reduced spare inventory: Surge protection for most I/O signals; AI, AO, DI, DO. Nominal 24V DC, maximum 36V (Both I.S. And N.I.S.)
- Increase discharge capacity and reduce response time:
   2-stage protective circuit (Diode, Gas-Discharge Tube)
- Unlimited IS applications: Input from Zone 0 (Zone 20), installation in Zone 1 and 2
- Fits in any SIL loop: SIL3 Certification
- Protection Level: up to 20 KA
- Local & remote faster maintenance reaction time:
   Versions available with fault indication



### **Intrinsically Safe Surge Arrester**

#### D9034, DIN-RAIL MOUNTING





- Easy maintenance: Integrated knife disconnection technology for each channel
- Quick wiring: Grounding path via contact to DIN rail
- Reduced spare inventory: Surge protection for most I/O signals; AI, AO, DI, DO. Nominal 24V DC, maximum 36V (Both I.S. And N.I.S.)
- Increase the Discharge capacity and reduce the response time:
   2-stage protective circuit (Diode, Gas-Discharge Tube)
- Unlimited IS applications: Input from Zone 0 (Zone 20), installation in Zone 1 and 2
- Fits in any SIL loop: SIL3 Certification
- Protection Level: up to 20 KA
- Simple testing and documentation, reduced downtime: Hot Swap Plug module
- Safe disconnection and signaling in case of overload



# Intrinsically Safe Surge Arrester D9324, FIELD MOUNTING





- Full protection for the sensor: Provides surge protection for floating I/O signal circuits in screw-on modules with IP67 protection for sensor heads. Connection 1/4 NPT
- Reduced spare inventory: Surge protection for most I/O signals: AI, AO, DI, DO. Nominal 24V DC, maximum 36V
- Increased Discharge capacity and reduced response time:
   2-stage protective circuit (Diode, Gas-Discharge Tube)
- Fits in any SIL loop: SIL3 Certification
- Protection Level: up to 20 KA
- Local & remote Faster maintenance reaction time:
   Versions available with Fault Indication



#### When to use what

	<b>Hazardous Area</b>	Safe Area
Long distance Both Sensor and DCS sides are protected	Field Sensor with screw-on SPD + Interconn. cables	SPD (DIN-Rail) + I.S. Barrier
Long distance Both Sensor and DCS sides are protected	Field Sensor + SPD (DIN-Rail) + Interconn. cables	SPD (DIN-Rail) + I.S. Barrier
Short distance Just DCS side is protected	Field Sensor + Interconn. cables	SPD (DIN-Rail) + I.S. Barrier





## Company profile

### Safety, performance and reliability

#### OUR PRODUCTS, OUR COMMITMENT

GM International designs, engineers and manufactures a complete range of **Intrinsically Safe and SIL Certified Devices**.

For automation packages, DCS - ESD - FGS - BMS - HIPPS - PLC - SCADA - MARINE,

in several industrial sectors: Oil and Gas, Petrochemical, Pharmaceutical, Fertilizer, Mining, Food.





## Company profile

### **GMI Safety Solutions**











IS barriers

Safety Relays

Isolators

Power supplies

Multiplexers







HART Multiplexers



Surge protectors



Loop indicators



FS Training and Services



## Company profile

# Think local, act global WORLDWIDE PRESENCE





# Surge protectors

#### Online information

Visit our website www.gminternational.com to find a wide range of services and information such us:

- Downloads
- Product details
- Certifications
- News
- Software and web-based tools
- Worldwide contacts





# THANK YOU www.gminternational.com



DTS0773 Rev. 3

© G.M. International s.r.l.

Data specified in this document are merely descriptive of the products and should be integrated with relevant technical specifications. Our products are constantly being further developed and the information presented herein refers to the latest product release. No statements concerning a certain condition or suitability for a certain application can be derived from our information. The information given does not release the user from the obligation of own judgment and verification. Terms & Conditions can be found at www.qminternational.com.